


VOLT

Some tasks are best performed whilst seated, others require standing room. Introducing VOLT, designed for mobility and function. With its elegant electronic sit-to-stand solution, VOLT sits perfectly in any agile workplace, offering adaptable configurations and customisable power options to suit your individual needs.




VOLT's privacy screens provide visual and audio privacy. Screens can be either fixed to the frame as a static barrier, or mobile where they move up and down with the desk.



Privacy screen finishes
Screens are also available in the following finishes:





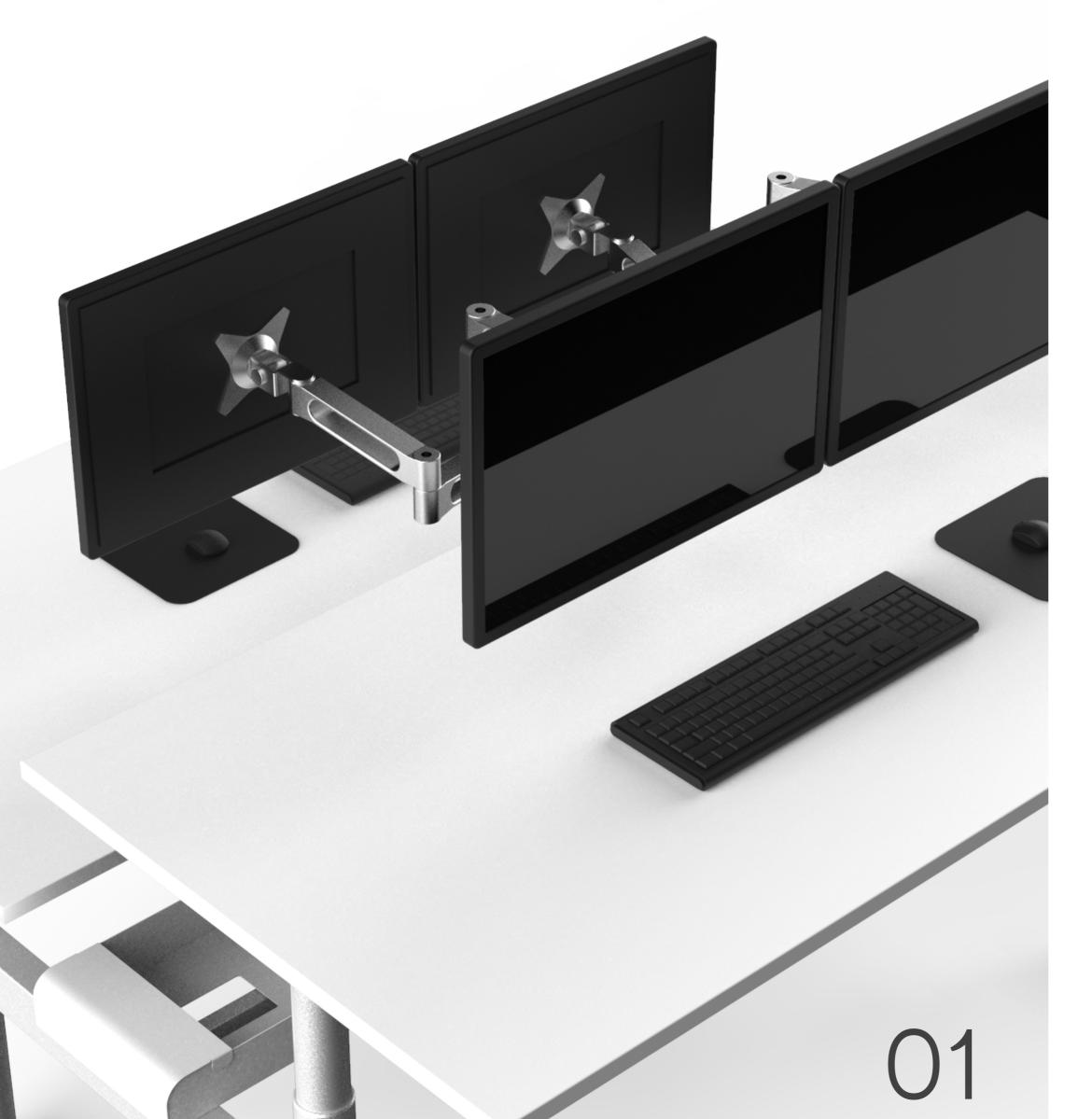








VOLT also features a fully developed cable management system. Services are reticulated and concealed by VOLT's Hinged Cable Trough, allowing a discrete flow of data between workstations in a cluster.



01 The VOLT Back to Back Workstation.

The VOLT workstation offers a variety of configurations, available in Back to Back, 120 Degree and Single Desk variations

02 Single or Two Tier cable trays

VOLT offers both single and two tier cable tray solutions, reticulating power and data cables efficiently to free the workspace for you.

03 Power, voice and data outlets

VOLT power, voice and data outlets are carefully concealed below the desk, decluttering the your workspace.

04 In-desk power boxes or above desk power rails

VOLT adaptable power options allow you to conceal power and data cables using its in-desk power box, or externalise them using ACTIF'S above desk power rails.

05 Vertical power management from ceiling via power poles, power blades or umbilicals

VOLT provides a variety of power management solutions for ceiling powered workspaces, allowing you to select the solution that best fits you.

06 Electric height-adjustable workstations

VOLTs telescopic beams allow for the workstation footprint to adjust from 1500mm to 2100mm. A 25mm 'Pinch gap' between worktops ensures safety while adjusting the desk up or down.

07 VOLT accessories

The VOLT series comes with a family of accessories and adjusatble add-ons, allowing you to tailor VOLT for your own individual workspace needs.


















VOLT Linear single workstation

Materials Information

1. Tops

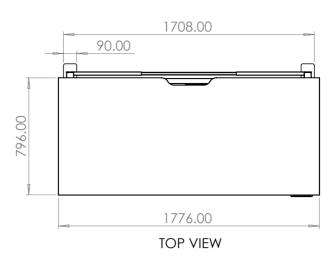
25mm commercial Melamine, Laminate or Veneer worktops. Solid wood or ABS edging.

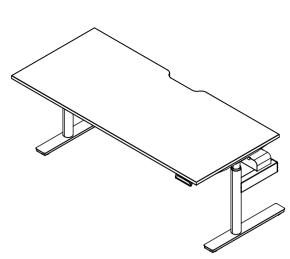
2. Legs and Frame

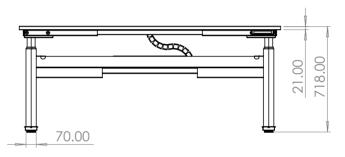
VOLT's Legs are all manufactured using powder-coated Steel. Powder-coated Steel legs, come in both white and black variations. Other Colours can be made available as specified.

3. Frame Finishes

VOLT's frames are all manufactured using powder-coated Steel. White or Black powder-coat comes as standard. Other Colours can be made available as specified.







FRONT VIEW

VOLT Linear Back-to-back workstation

Materials Information

1. Tops

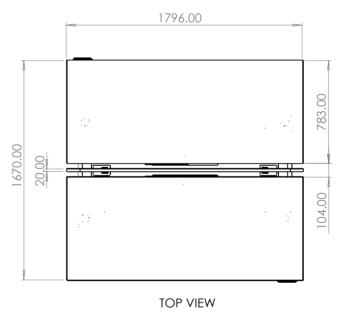
25mm commercial Melamine, Laminate or Veneer worktops. Solid wood or ABS edging.

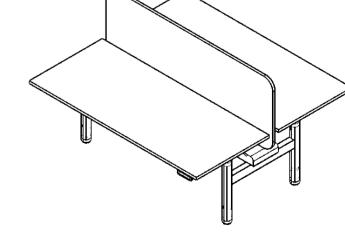
2. Legs

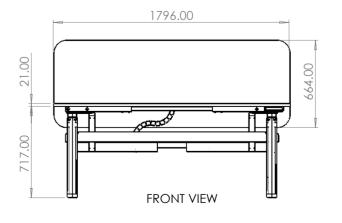
VOLT's Legs are all manufactured using powder-coated Steel. Powder-coated Steel legs, come in both white and black variations. Other Colours can be made available as specified.

3. Frame Finishes

VOLT's frames are all manufactured using powder-coated Steel. White or Black powder-coat comes as standard. Other Colours can be made available as specified.







TECHNICAL SPECIFICATIONS



VOLT 120-Degree back-toback workstation

Materials Information

1. Tops

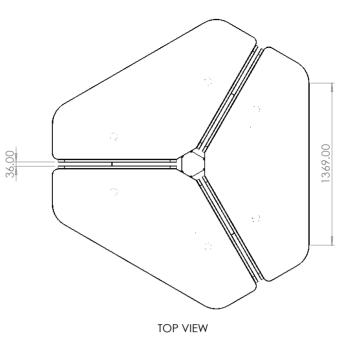
25mm commercial Melamine, Laminate or Veneer worktops. Solid wood or ABS edging.

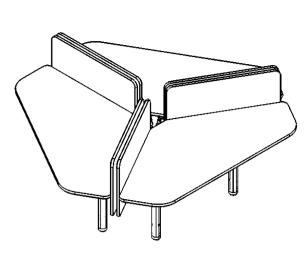
2. Legs and Frame

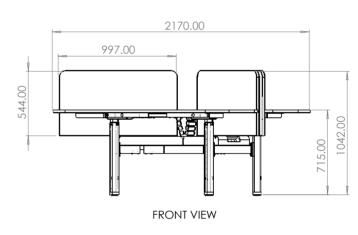
VOLT's Legs are all manufactured using powder-coated Steel. Powder-coated Steel legs, come in both white and black variations. Other Colours can be made available as specified.

3. Frame Finishes

VOLTs frames are all manufactured using powder-coated Steel. White or Black powder-coat comes as standard. Other Colours can be made available as specified.







FINISHES APPLIEITATIONS



Adroit and versatile, VOLT yields the importance of adaptability for your own needs, offering a range of finishes and configurations to suit any office space.

1. Tops

25mm commercial Melamine, Laminate or Veneer worktops. Solid wood or ABS edging.







2. Legs

VOLT's Legs are all manufactured using powder-coated Steel. Powder-coated Steel legs, come in both white and black variations. Other Colours can be made available as specified.



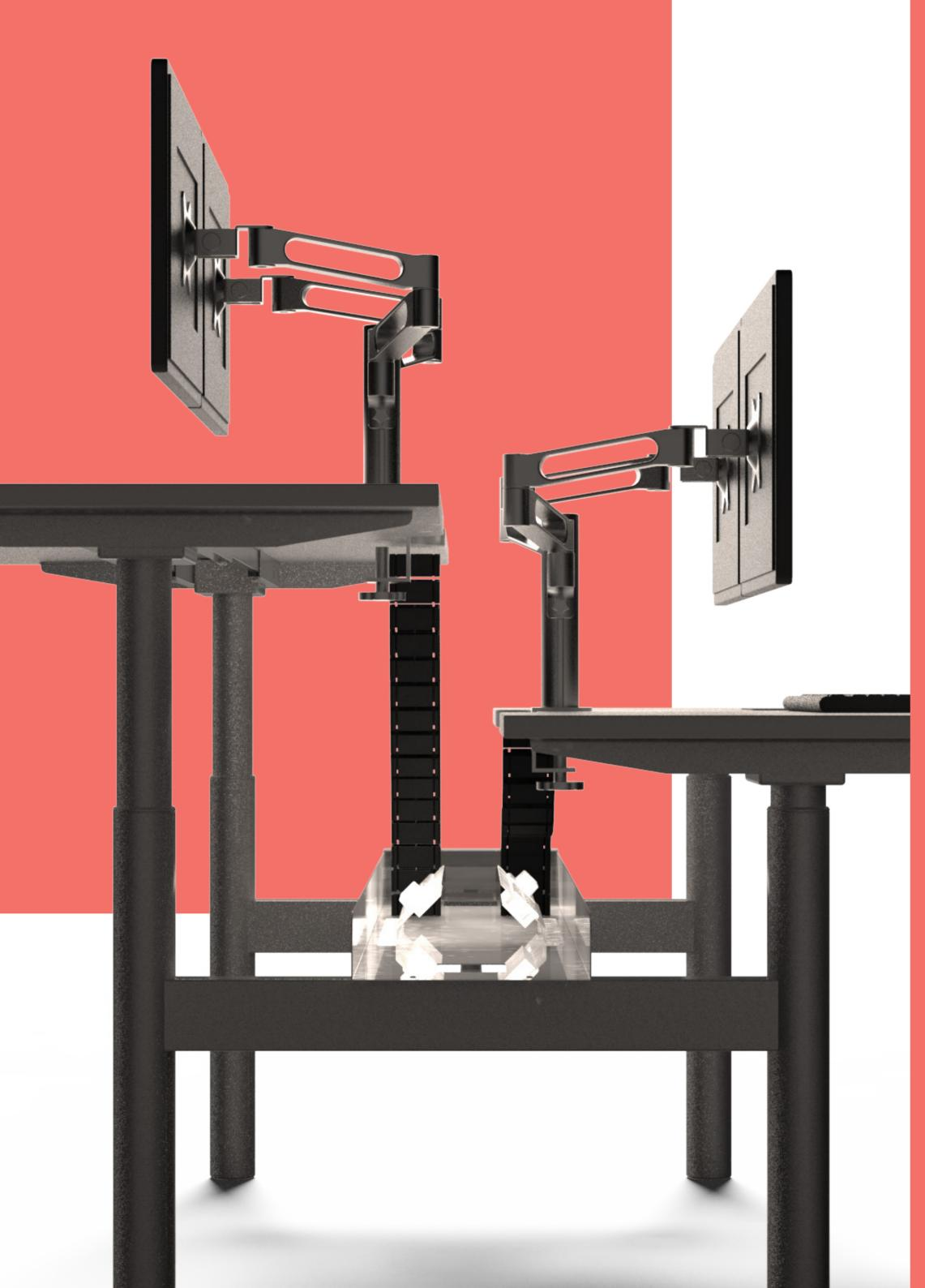


3. Frame Finishes

VOLT's frames are all manufactured using powder-coated Steel. White or Black powder-coat comes as standard. Other Colours can be made available as specified.







VOIT

SOME TASKS ARE BEST PERFORMED WHILST SEATED, OTHERS REQUIRE STANDING ROOM. INTRODUCING VOLT, DESIGNED FOR MOBILITY AND FUNCTION. WITH ITS ELEGANT ELECTRONIC SIT-TO-STAND SOLUTION, VOLT SITS PERFECTLY IN ANY AGILE WORKPLACE, OFFERING ADAPTABLE CONFIGURATIONS AND CUSTOMISABLE POWER OPTIONS TO SUIT YOUR NEEDS

SUSTAINABILITY POLICY

WE BELIEVE A TRULY SUSTAINABLE BUSINESS SHOULD EMBRACE ENVIRONMENTAL, SOCIAL, AND CULTURAL VALUES. OUR PHILOSOPHY MEANS THAT WE EXAMINE EVERYTHING WE DO TO MINIMISE OUR IMPACT ON THE ENVIRONMENT STARTING WITH THE DESIGN OF OUR PRODUCTS, THE SELECTION OF MATERIALS, MANUFACTURING, ASSEMBLY AND INSTALLATION, PRACTICES IN OUR OFFICES AND ACCEPTING THE RESPONSIBILITY FOR OUR PRODUCTS' LIFE CYCLES.

ENVRIONMENTAL POLICY

RJ OFFICE HAS BEEN ON A SUSTAINABILITY
JOURNEY SINCE 2008, ACHIEVING ENVIRONMENTAL PRODUCT
CERTIFICATION AND IN 2009 ATTAINING ISO14001 EMS
CERTIFICATION. AS PART OF OUR ENVIRONMENTAL MANAGEMENT
SYSTEM, WE ARE COMMITTED TO CONTINUALLY IMPROVING OUR
ENVIRONMENTAL PRACTICES TO ENSURE THAT WE MAINTAIN A
BALANCE BETWEEN THE ENVIRONMENT AND OUR BUSINESS.

PRODUCT STEWARDSHIP POLICY

OUR PRODUCT STEWARDSHIP POLICY FOR RJ PRODUCTS PROVIDES USERS WITH A NUMBER OF OPTIONS.

WE ENCOURAGE OUR CUSTOMERS TO CONTACT US ABOUT RETURN OF OUR PRODUCTS. IF THE PRODUCTS CANNOT BE REUSED OR REFURBISHED, RJ OFFICE COMMITS TO TAKE THE PRODUCTS BACK, AT AN AGREED COST, AND ENSURE THAT THEY ARE DISASSEMBLED AND THE COMPONENTS ARE RECYCLED OR WHERE APPROPIATE DISPOSED OF RESPONSIBLY.

PHONE: (02) 9299 9090

RJ OFFICE P/L
COPYRIGHT 2020
ALL RIGHTS RESERVED


SHOWROOM

25 SHELLEY ST KING STREET WHARF SYDNEY NSW 2000 T: +61 2 9299 9090

LOGISTICS

BUILDING 2 112 LILYFIELD ROAD LILYFIELD NSW 2040 T: +61 2 9818 8788

info@rj.com.au rj.com.au



MAGINE, INNOVATE, CREATE.